LaSalle LOGIPORT REIT (3466)



Supplementary materials to February 26, 2018 press releases



LP Hiratsuka-shinmachi • LP Sakai-minamijimacho: Transaction Highlights

- Selective investments in prime logistics at reasonable pricing
- Raising LTV of LLR, by implementing available debt capacity

External Growth

NOI Yield⁽¹⁾

4.8%

2 assets, JPY 15Bn in acquisition asset size

Financial Condition

Post Acquisition LTV⁽²⁾

approx. 43 %

Investor Value Benefits

DPU % Increase⁽³⁾

+7.6%

Revisions to the Forecast DPU for the Fiscal Period Ending August 31, 2018

(Note) Of the numerical values on and after this page, for those figures relating to future projections, these are based using calculation methods with certain underlying assumptions, and as a result, the actual numerical values may change significantly. Therefore, LLR does not guarantee these future figures. For details, please refer to each press release announced with today's date.

- 1. "NOI Yield" is appraisal NOI divided by the planned acquisition price (weighted average of 2 acquired assets)
- 2. Ratio of interest bearing debt to total assets as described in today's "Notice Concerning Acquisition of Domestic Real Estate Trust Beneficiary Right" and "Notice Concerning Borrowing of Funds"
- 3. % increase is based on the forecast DPU announced on February 26, 2018 in "Notice Concerning Revisions to the Forecasts for Financial Results and Distributions Per Unit for the Fiscal Period Ending August 31, 2018"

Sustainable Growth Trajectory for LaSalle LOGIPORT REIT

External Growth

Increasing AUM while maintaining reasonable NOI yields

	2/28/2018		2 properties		After Acquisition
Acquisition Price	¥173.3 bn		¥15.0 bn		¥188.4 bn
NOI Yield	5.0 %		4.8 %		5.0 %
Occupancy ⁽¹⁾	98.6 %	+	100.0 %		98.7 %
Number of Properties	9		2		11
Tokyo & Osaka Area Ratio ⁽²⁾	100 %	_	100 %	-	100 %

- 1. Existing portfolio's Occupancy is as of January 2018
- "Tokyo Area" defined as an area within 60km of JR Tokyo Station. "Osaka Area" is defined as an area within 45km from JR Osaka Station

Financial Condition

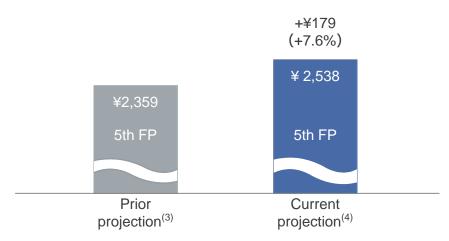
Utilize debt capacity for external growth while maintaining strong financial status

	8/31/2017	After Acquisition	
LTV	38.6 %	approx. 43 %	
Avg. Remain Term	5.8 yrs	5.7 yrs	
Fixed Int. Rate Ratio	92.7 %	93.2 %	
Avg. Int. Rate (5)	0.61 %	0.60 %	
LT Credit Rating	AA- (Stable)	AA- (Stable)	

5. Applicable base rate may change which would impact the overall interest rate

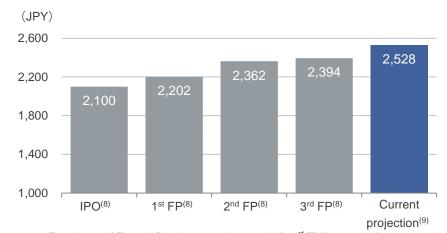
Unitholder Value Improvement

• Upward Revision of DPU Forecast 5th FP (August 2018)



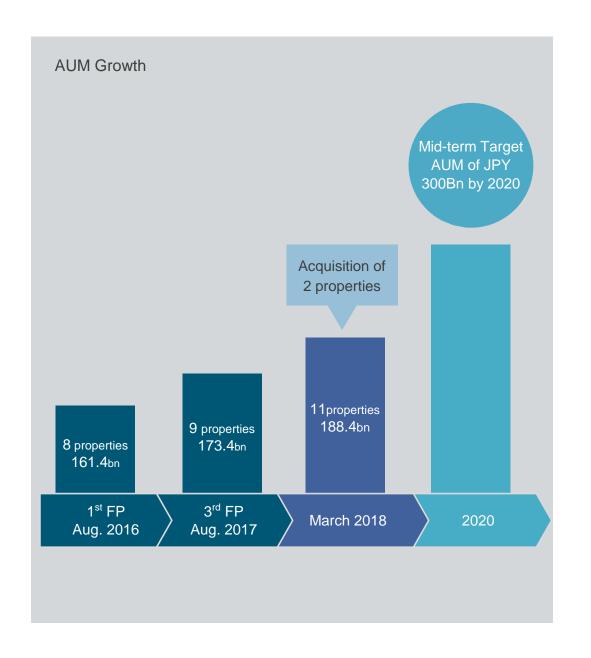
- 3. Announced 10/13/2017
- Announced 2/26/2018

Stabilized DPU Growth Track Record



- 8. Figure in p. 5 of Financial Results presentation material for 3rd FP (August 2017)
- 9. Calculated by adjusting the 5th FP forecast DPU for one-time property tax and finance costs effect

Pipeline Expansion Toward LLR's Targeted AUM of JPY 300Bn



Expanded Pipeline Properties

Newly Secured Preferential Negotiation Rights

- Newly obtained preferential negotiation rights and increased pipeline to 4 assets with JPY 35Bn in size
- All of the properties are prime logistics facilities located in the Tokyo or Osaka areas
- One is stabilized, the other 3 in development (Tenant Fixed)

LaSalle Funds

• 3 properties (GFA 540,000m²) under development or leasing





4/2017 Building Completed

3/2018 Completion (Planned)

5/2019 Completion (Planned)

Feeder Fund for LLR⁽¹⁾

- The Sponsor commenced management of the new fund in October 2017
- Planned investment (mainly development projects) of JPY 120Bn over the course of the next 3 years
- Comprehensive preferential negotiation rights granted to LLR by the fund
- Fund established for providing pipeline assets to LLR. Please refer to the press released announced on October 31, 2017 "Preferential Negotiation Rights Obtained from a New LaSalle Fund" for details

Disclaimer

This document, which has been prepared solely for information purposes, should not be construed or considered for the purpose of recruitment, solicitation, or sales of the particular investment product in question.

In this document, there is information about LaSalle LOGIPORT REIT (hereinafter the "Investment Corporation" or "LLR") which are based off of charts and data provided by third parties that were utilized by LaSalle REIT Advisors K.K. (hereinafter the "Asset Management Company" or "LRA"). In addition, there is analyses, judgments, and other opinions expressed by the Asset Management Company that draw from these data.

Given that the content of this document is unaudited, there are no guarantees provided with respect to its accuracy or reliability. In addition, please understand in advance, that with respect to the Asset Management Company's analyses and judgment, these views merely reflect current opinions, and may change or discontinue without notice. With respect to the data, indicators, etc. published by third parties, neither the Investment Corporation nor the Asset Management Company will assume any responsibility for their accuracy (inclusive of data that is based on real estate appraisal reports).

The contents of this document contains forward looking statements regarding future projections and performance. These statements are future performance metrics of the Investment Corporation, however, they do not guarantee financial conditions.

The Asset Management Company is a financial instruments firm based on the Financial Instruments and Exchange Act.